



### CAPITAL IMPROVEMENT PLAN FY 25-29 DISCUSSION DRAFT 2

#### Capital Planning Committee Meeting December 12, 2023

**Dima El-Gamal**, PhD, PE, LEED @ AP. Capital Improvement Planning Director

Jody Caldwell, PE Chief Planning Officer







## • CIP DISCUSSION DRAFT 1 FEEDBACK

- MAJOR CIP CHANGES SINCE DISCUSSION DRAFT 1
- RECAP AND NEXT STEPS



## **KEY TAKEAWAYS**

#### Discussion Draft # 1

- Presented to CPC on October 17, 2023
- Public comment period on Draft 1 from Oct 18 Nov 15, 2023

#### Discussion Draft #2

- Is complete
- Published Dec 13, 2023
- Reflects FY 24 actuals as of October 31,2023 and PM updates as of Nov 20, 2023
- FY 25-29 CIP is in alignment with the GLWA's Financial Plan
- Ready to move to the next approval stage

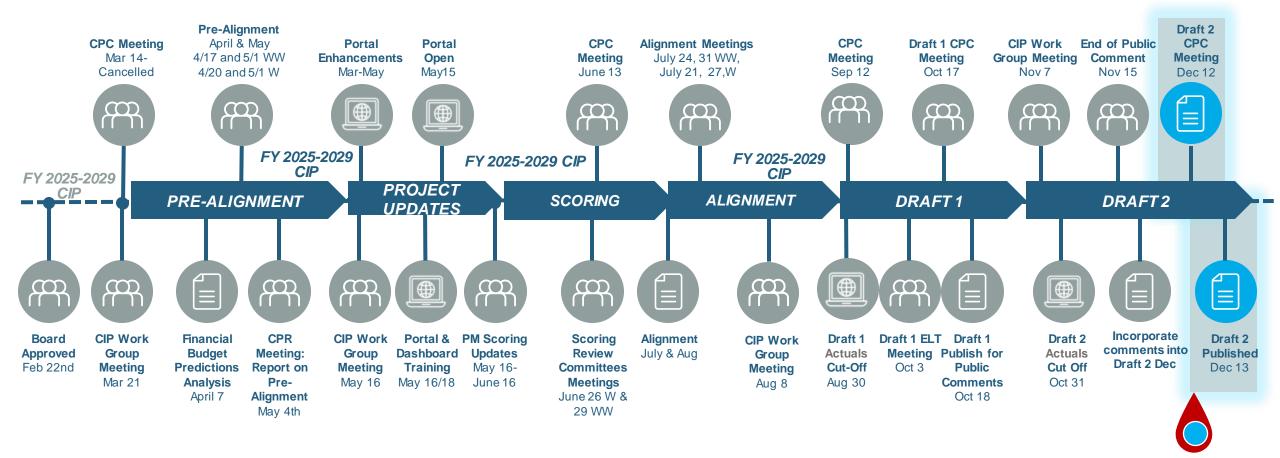


**CPC** – Capital Planning Committee | **CIP** – Capital Improvement Plan **PM** – Project Manager



## WE ARE HERE TODAY





We Are Here



**CPC** – Capital Planning Committee | **CIP** – Capital Improvement Plan **CPR** – Capital Program Review | **PM** – Project Manager | **ELT** – Executive Leadership Team



# FY 25-29 DISCUSSION DRAFT #2 FEEDBACK ON DISCUSSION DRAFT #1



## **FEEDBACK SUMMARY ON DISCUSSION DRAFT #1**

- Document: FY 25-29 CIP Discussion Draft #1
- FY 25-29 CIP Discussion Draft #1 Release Date: October 18, 2023
- Public Comments Due Date: November 15, 2023
- Overall positive feedback FY 25-29 CIP Discussion Draft 1
- No major comments received during the public comment period











# FY 25-29 DISCUSSION DRAFT #2 CHANGES SINCE DISCUSSION DRAFT #1



## FY 25-29 CIP DISCUSSION DRAFT 2 MODIFICATIONS

### New in Draft #2

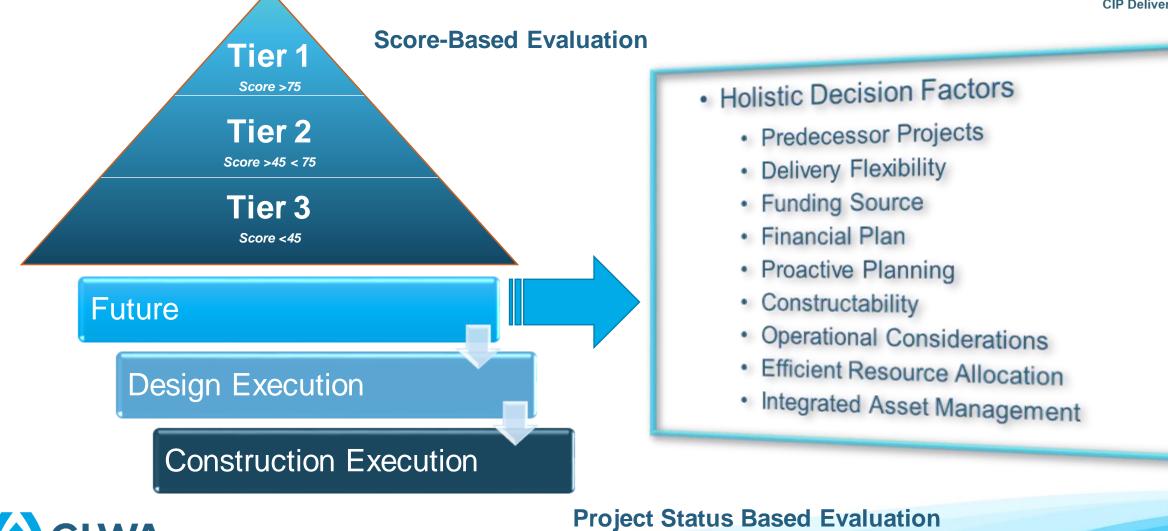
- Added Chapter 4-Finance
- New Document cover designed and added
- Amendment to Acknowledgment pages
- Realtime updates:
  - Incorporated Actuals as of October 31, 2023
  - Projects Cost and Schedule updated as of Nov 20, 2023
- Miscellaneous quality review updates



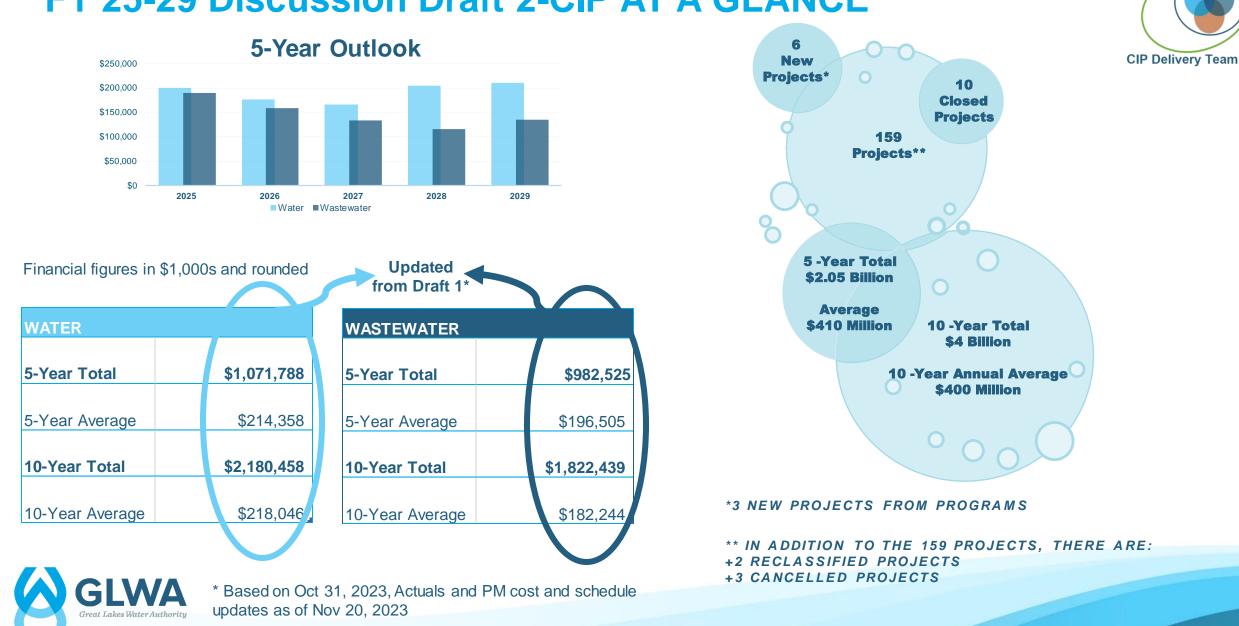
**CIP Delivery Team** 

## **FY 25-29 CIP PRIORITIZATION**









## FY 25-29 Discussion Draft 2-CIP AT A GLANCE

**CIP** – Capital Improvement Plan | **PM** – Project Manager

## **FY 25-29 CIP SUMMARY-MODIFICATIONS**



CIP Document	FY 24	FY 25	FY 26	FY 27	FY 28	FY 29	5-Year Total
Draft #2 Water CIP FY 25-29	\$206,773	\$207,333	\$209,752	\$227,823	\$236,331	\$190,550	\$1,071,788
Draft #1 Water CIP FY 25-29		\$200,445	\$216,667	\$232,717	\$227,364	\$184,305	\$1,061,498
Difference (\$)		\$6,888	-\$6,915	-\$4,894	\$8,966	\$6,245	\$10,291
Difference (%)		3.44%	-3.19%	-2.10%	3.94%	3.39%	0.97%

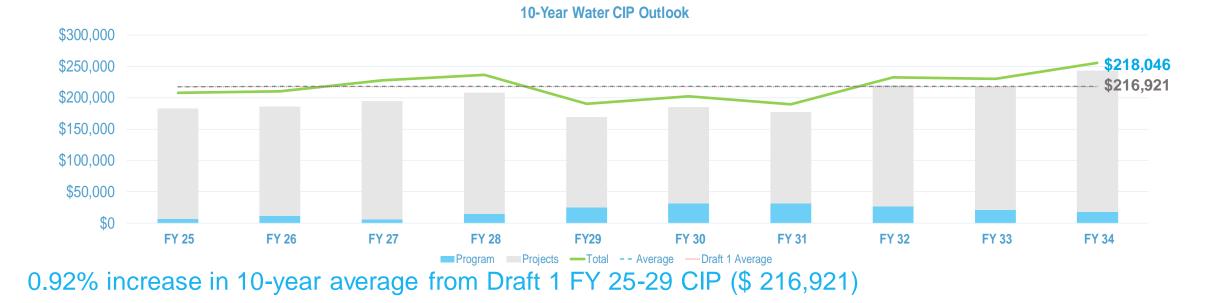
CIP Document	FY 24	FY 25	FY 26	FY 27	FY 28	FY 29	5-Year Total
Draft #2 Wastewater CIP FY 25-29	\$158,298	\$169,189	\$212,693	\$216,231	\$201,995	\$182,417	\$982,525
Draft #1 Wastewater CIP FY 25-29		\$180,801	\$188,271	\$214,106	\$198,382	\$178,341	\$959,901
Difference (\$)		-\$11,612	\$24,422	\$2,125	\$3,613	\$4,076	\$22,624
Difference (%)		-6.42%	12.97%	0.99%	1.82%	2.29%	2.36%



## FY 25-34 10-YEAR WATER CIP OUTLOOK



	FY 24	FY 25	FY 26	FY 27	FY 28	FY 29	FY 30	FY 31	FY 32	FY 33	FY 34
Program	\$42	\$6,684	\$11,752	\$5,785	\$15,233	\$25,192	\$31,442	\$31,416	\$26,840	\$20,942	\$17,752
Projects	\$182,143	\$175,675	\$174,364	\$188,417	\$193,187	\$144,313	\$153,861	\$145,924	\$193,285	\$196,706	\$225,455
Total	\$205,662	\$207,333	\$209,752	\$227,823	\$236,331	\$190,550	\$202,288	\$189,586	\$232,086	\$229,576	\$255,134

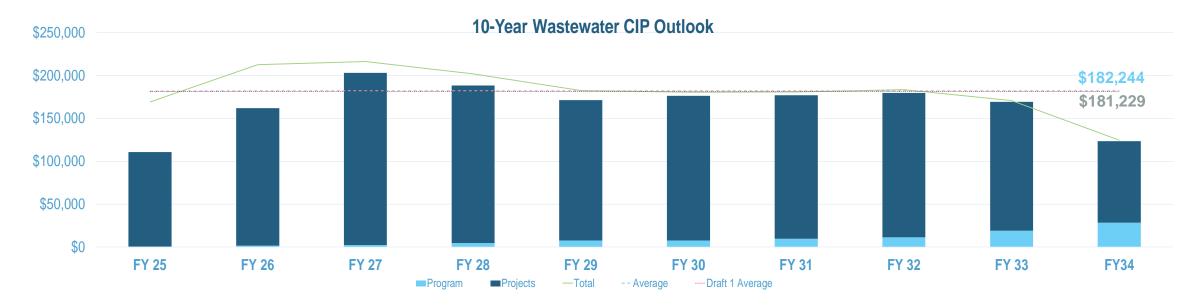


GLWA Great Lakes Water Authority

## FY 25-34 10-YEAR WASTEWATER CIP OUTLOOK



	FY 24	FY 25	FY 26	FY 27	FY 28	FY 29	FY 30	FY 31	FY 32	FY 33	FY 34
Program	\$474	\$712	\$1,741	\$2,241	\$4,700	\$7,531	\$7,531	\$9,812	\$11,259	\$18,996	\$28,429
Projects	\$78,674	\$110,046	\$160,214	\$200,964	\$183,772	\$163,736	\$168,713	\$167,184	\$168,404	\$150,431	\$95,038
Total	\$158,298	\$169,189	\$212,693	\$216,231	\$201,995	\$182,417	\$180,433	\$180,716	\$183,392	\$170,901	\$124,472



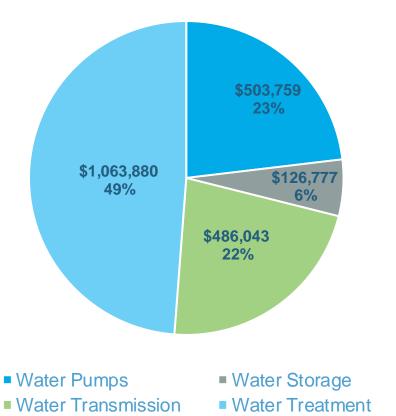
0.56% increase in 10-year average from Draft 1 FY 25-29 CIP (\$181,229)



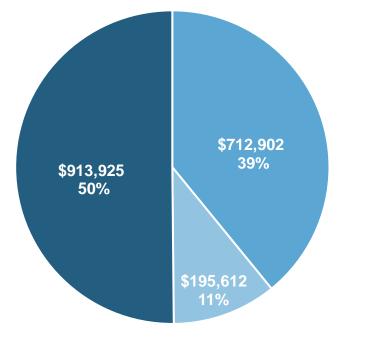
## **FY 25-29 CIP STATISTICS-FUNCTION**



#### WATER FY 25-29



#### WASTEWATER FY 25-29



Wastewater Conveyance/Pumps

Wastewater CSO

Wastewater Treatment



## FY 25-29 CIP STATISTICS-PROJECT STATUS

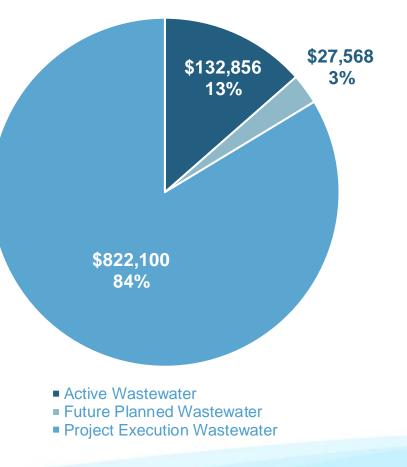


## WATER STATUS FY 25-29 \$115,262 11% \$187,274 17% \$769,252 72%

Active WaterFuture Planned WaterProject Execution Water

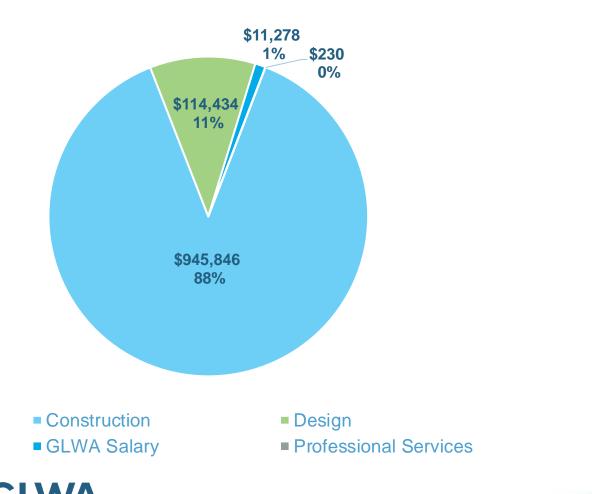


#### **WASTEWATER STATUS FY 25-29**



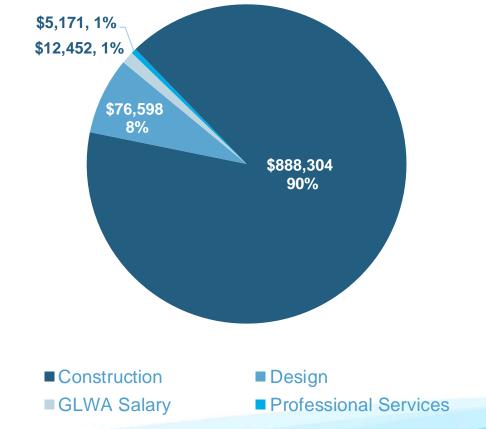
## FY 25-29 CIP STATISTICS-SPEND CATEGORY





**WATER FY 25-29** 

#### WASTEWATER FY 25-29





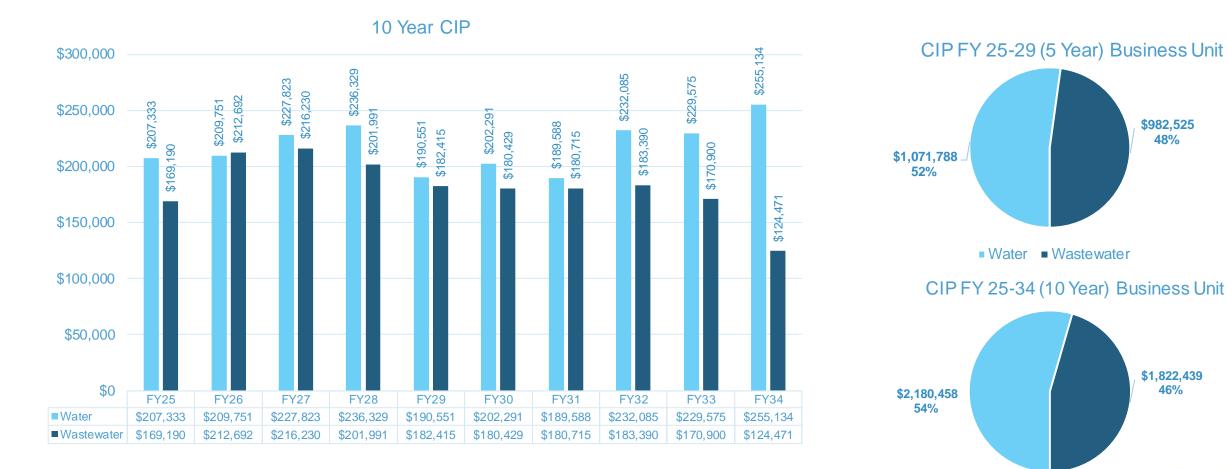
## **RECAP & NEXT STEPS**

6)



#### WATER & WASTEWATER CIP FY 25-34 (10YR PROJECTIONS)

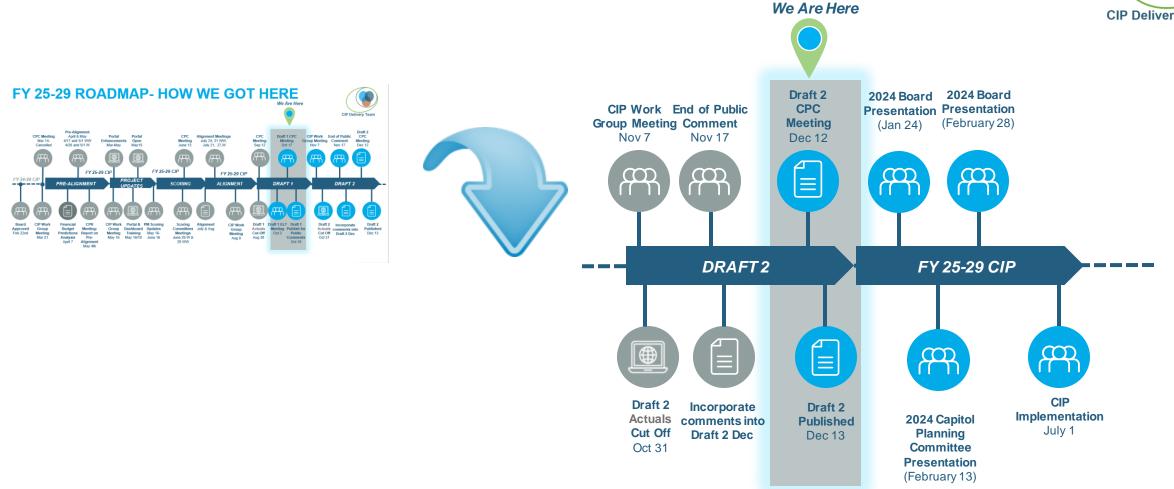




Water Wastewater

## FY 25-29 ROADMAP- WHAT'S NEXT







**CPC** – Capital Planning Committee | **CIP** – Capital Improvement Plan **CPR** – Capital Program Review | **PM** – Project Manager | **ELT** – Executive Leadership Team

## **KEY TAKEAWAYS**



#### Discussion Draft # 1

- Presented to CPC on October 17, 2023
- Public comment period on Draft 1 from Oct 18 Nov 15, 2023

#### Discussion Draft #2

- Is complete
- Published Dec 13, 2023
- Reflects FY 24 actuals as of October 31,2023 and PM updates as of Nov 20, 2023

#### • FY 25-29 CIP is in alignment with the GLWA's Financial Plan

Ready to move to the next approval stage





# QUESTIONS & THANK YOU

6)

