GLWA Board of Directors Meeting

September 1, 2021

June 25, 2021 Post Event Analysis





Agenda

- 1. Investigation Progress
- 2. Weather Forecast and Actual Rainfall
- 3. GLWA Operations Staffing Timeline
- 4. Stormwater Pumping Stations Electrical Considerations
- 5. System-Wide Operational Overview
- 6. Preliminary Mapping of Claimants



Investigation Progress



Investigation Progress to Date into the June 25, 2021 Wet Weather Event

- 1. Forensic Data Collection, Review and Analysis
- 2. Event Operational Review, Analysis and Timeline
- 3. Basement Flooding Complaints
- 4. Event Modeling Simulations and Analyses



Weather Forecast and Actual Rainfall



Weather Forecast for June 25 thru June 30, 2021 Event Weather Sentry – GLWA Subscription

Thursday, June 24, 2021

Precipitation Forecast for Southeast Michigan

From the weather sentry report, expecting rain for **Downtown Detroit from**

- 06/25/2021-0.74 inches
- 06/26/2021-0.33 inches
- 06/27/2021-0.31 inches
- 06/28/2021-0.05 inches

From the weather sentry report, expecting rain for **DTW from**:

- 06/25/2021- 0.82 inches
- 06/26/2021-0.37 inches

- 06/27/2021-0.34 inches
- 06/28/2021-0.06 inches

- 06/29/2021-0.17 inches
- 06/30/2021-0.15 inches
- 06/29/2021-0.18 inches
- 06/30/2021-0.16 inches

DETROIT-DOWNTOWN

Date	Wed 6/23	Rest of Thu 6/24	Fri 6/25	Sat 6/26	Sun 6/27	Mon 6/28	Tue 6/29	Wed 6/30	Thu 7/1	Fri 7/2	Sat 7/3	Sun 7/4	Mon 7/5	Tue 7/6	Wed 7/7	Thu 7/8	
Weather Condition	d k	<u>Q</u>	1	1111	1	1	9	9	9	9	1	<u>Q</u>	<u>Q</u>	<u>Q</u>	<u>Q</u>	<u>Q</u>	
Weather	Cloudy	Partly Cloudy	Rain	Rain	Rain	Rain	T-Storms	T-Storms	T-Storms	T-Storms	Rain	Partly Cloudy	Partly Cloudy	Partly Cloudy	Partly Cloudy	Partly Cloudy	
Precipitation Chance (%)	-	0	80	80	80	76	76	68	80	80	77	0	0	0	0	0	
Precipitation Amount (in.)	0.01	0.0	0.74	0.33	0.31	0.05	0.17	0.15	0.25	0.26	0.06	0.0	0.0	0.0	0.0	0.0	
Precipitation Type	-	-	Rain	Rain	-	-	-	-	-								

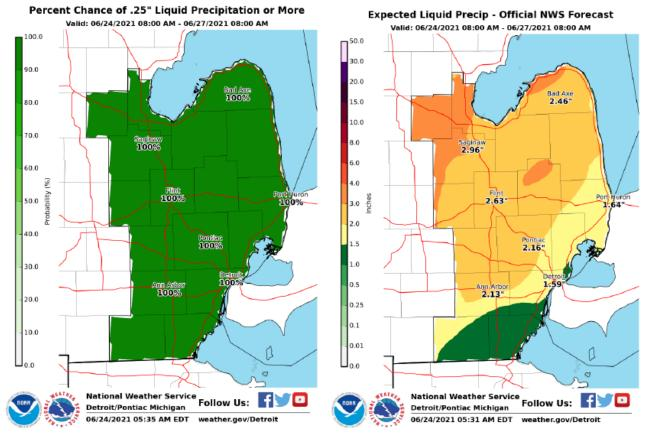
National Weather Service Probabilistic Forecast

Thursday, June 24, 2021

Probabilistic Quantitative Precipitation Forecast

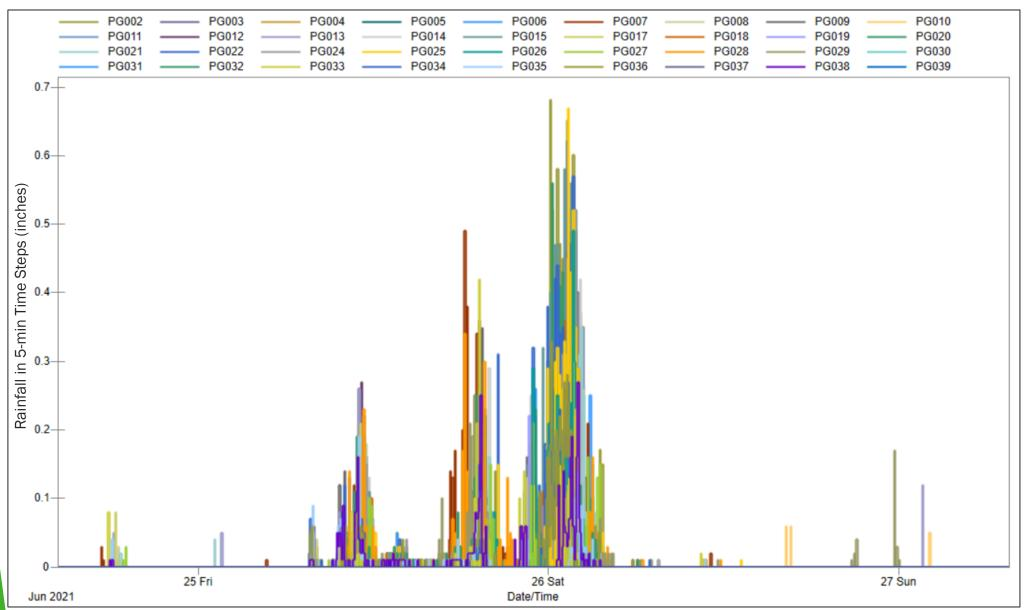
From the picture below the probability of receiving a precipitation of greater than **0.25 inches** on

- 06/24/2021-06/27/2021 is 100%
- Expected Liquid Precipitation for Detroit from 06/24/2021 08:00 am-06/27/2021 08:00 am is 1.59".
- Expected Precipitation from 06/25/2021 2:00 pm to 06/25/2021 7:59 pm is 0.50" to 0.75".

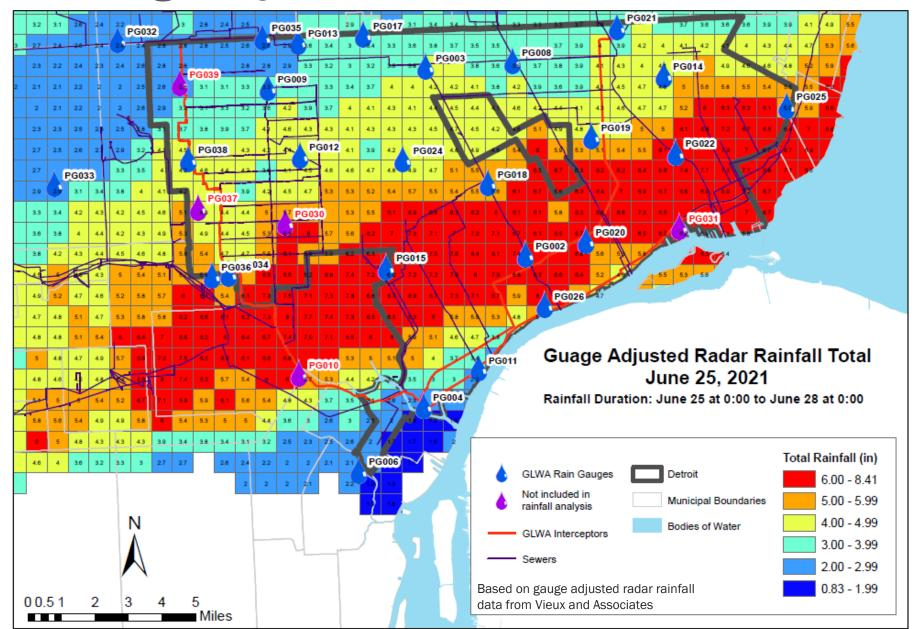




Actual Rainfall Recorded by GLWA Rain Gauge Network June 25, 2021 Wet Weather Event – Temporal Distribution



Actual Gauge Adjusted Radar Rainfall





GLWA Operations Staffing Timeline



Conners Creek and Freud Pump Stations - Staffing Timeline

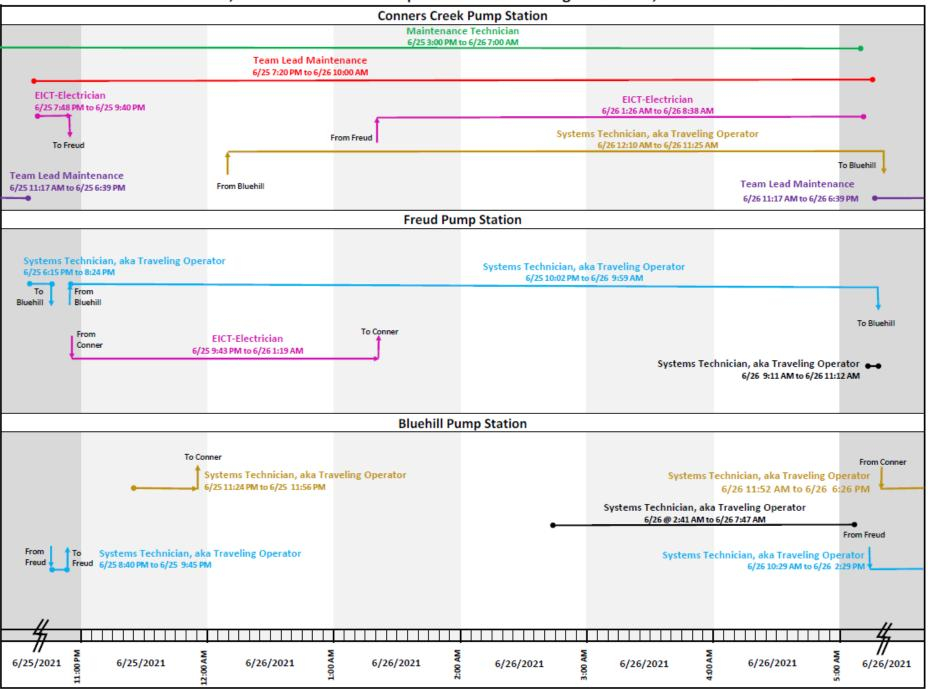
- Conners Creek and Freud Pump Stations were staffed throughout the storm event
- The facilities are within minutes of each other
- Freud Pump Station design provides for remote operation





GLWA Staff Response Timeline to June 25, 2021 Event

Conners Creek, Freud and Bluehill Pump Stations Staff During June 25-26, 2021 Rainfall Event



Focused Timeline – House Power Service Interruption at Conners Creek PS

Events leading up to, during, and following the power interruption:

- Electrician was dispatched to Freud PS due to power feed issues (9:40 PM)
- Systems Technician started 2nd pump at Conners Creek PS when breaker tripped (12:49 AM)
- Electrician was notified to return to Conners Creek PS to address power outage (12:53 AM)
- Electrician investigated power supply, diagnosed and reset the breaker (1:38 AM)
- Duration of power interruption due to breaker trip was 49 minutes
- Two (2) pumps operated throughout this period of the breaker trip
- Three (3) additional pumps were started within about 12 minutes



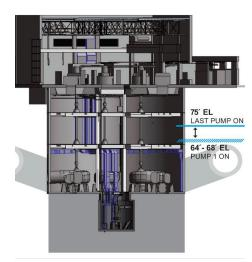
Stormwater Pumping Stations – Electrical Considerations



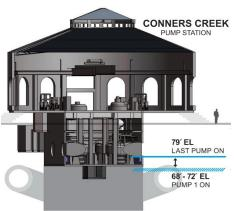
Storm Pump Station Electrical Considerations June 25 Rain Event

- Freud Pump Station (PS)
 - Power Supply
 - Stand-By Generator
 - Power Quality

- Conners Creek PS
 - House Power Service Interruption
- Bluehill PS

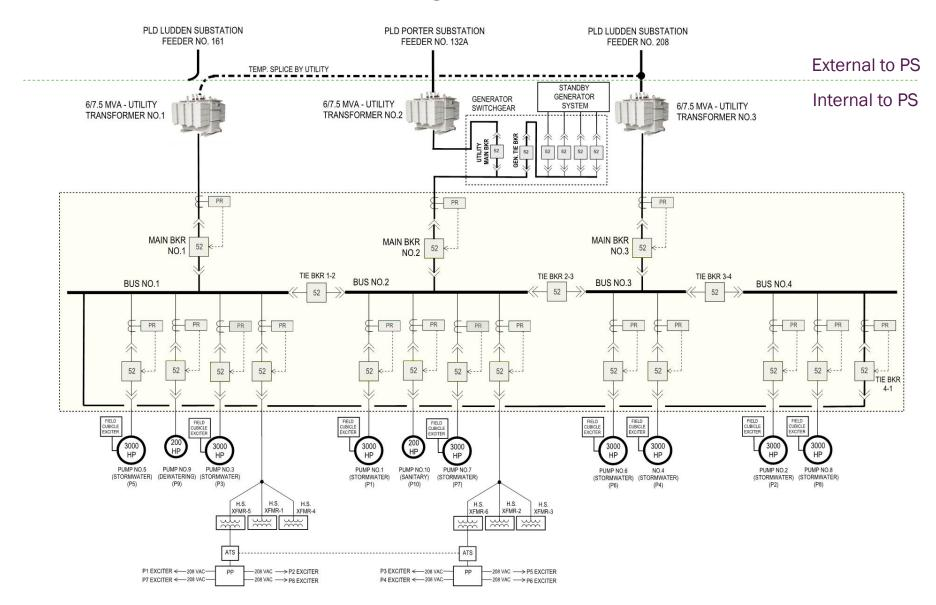


FREUD

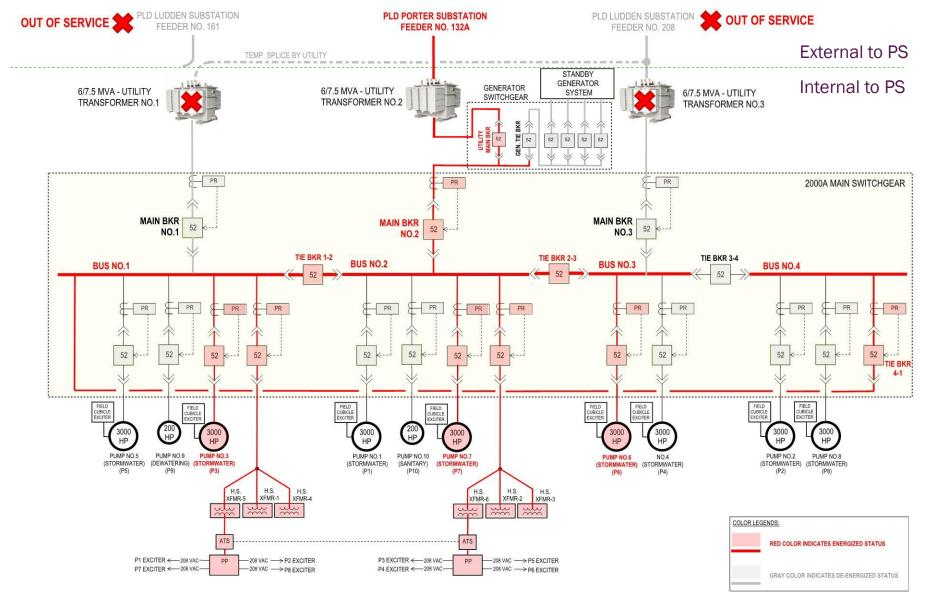




Freud PS - Electrical System

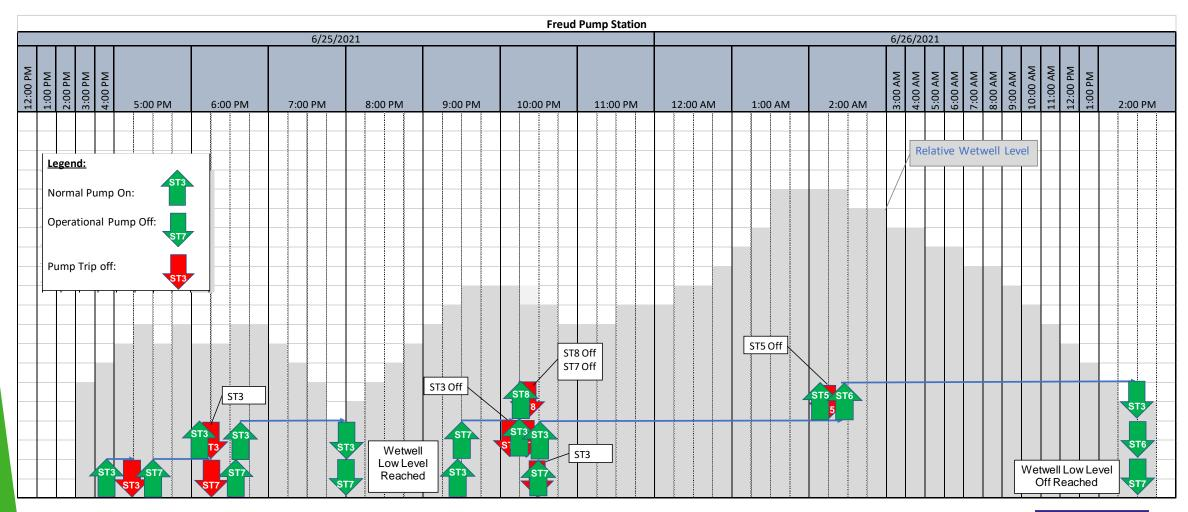


Freud PS – Electrical System: June Rain Event



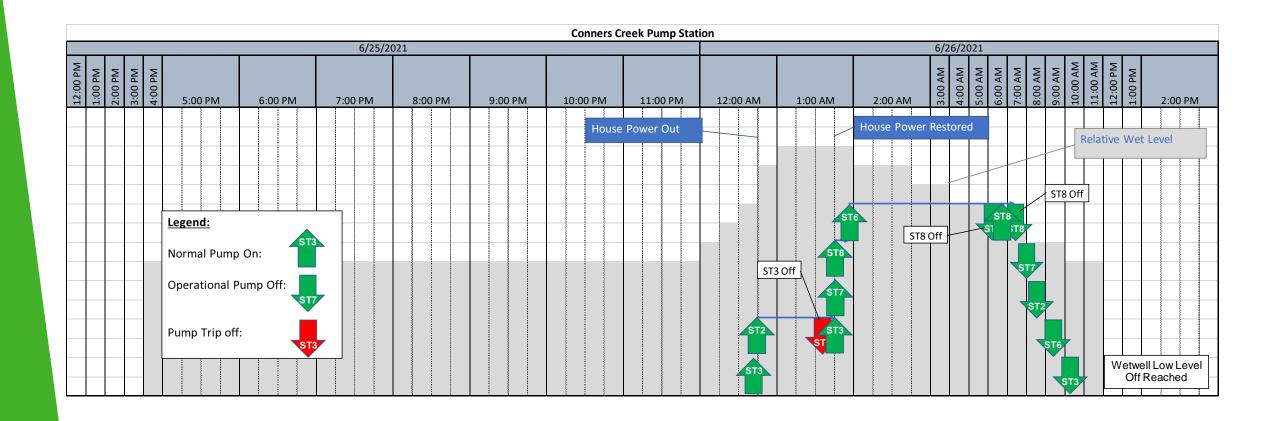


Freud Pump Station – June Event Timeline



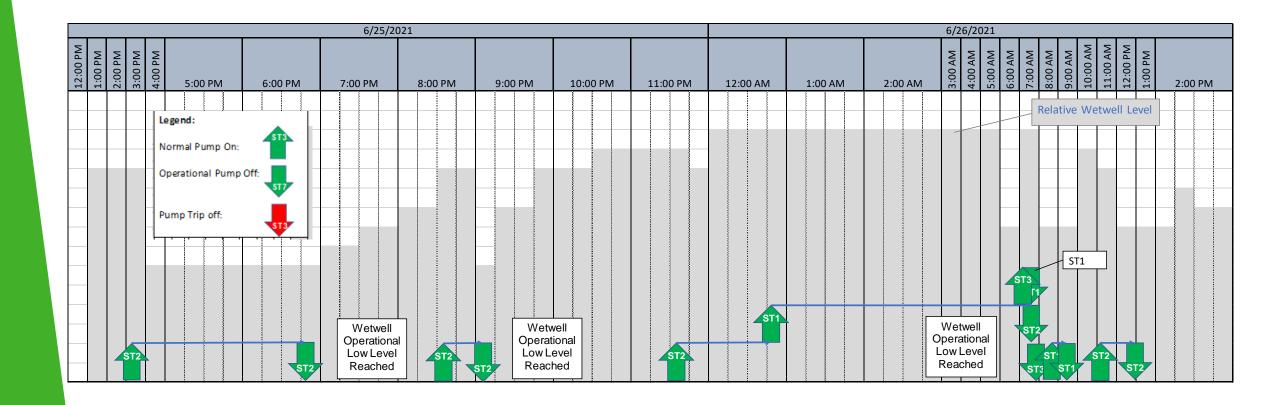


Conners Creek Pump Station – June Event Timeline





Bluehill Pump Station – June Event Timeline





System-Wide Operational Overview



System-Wide Operational Overview - June 25th Event

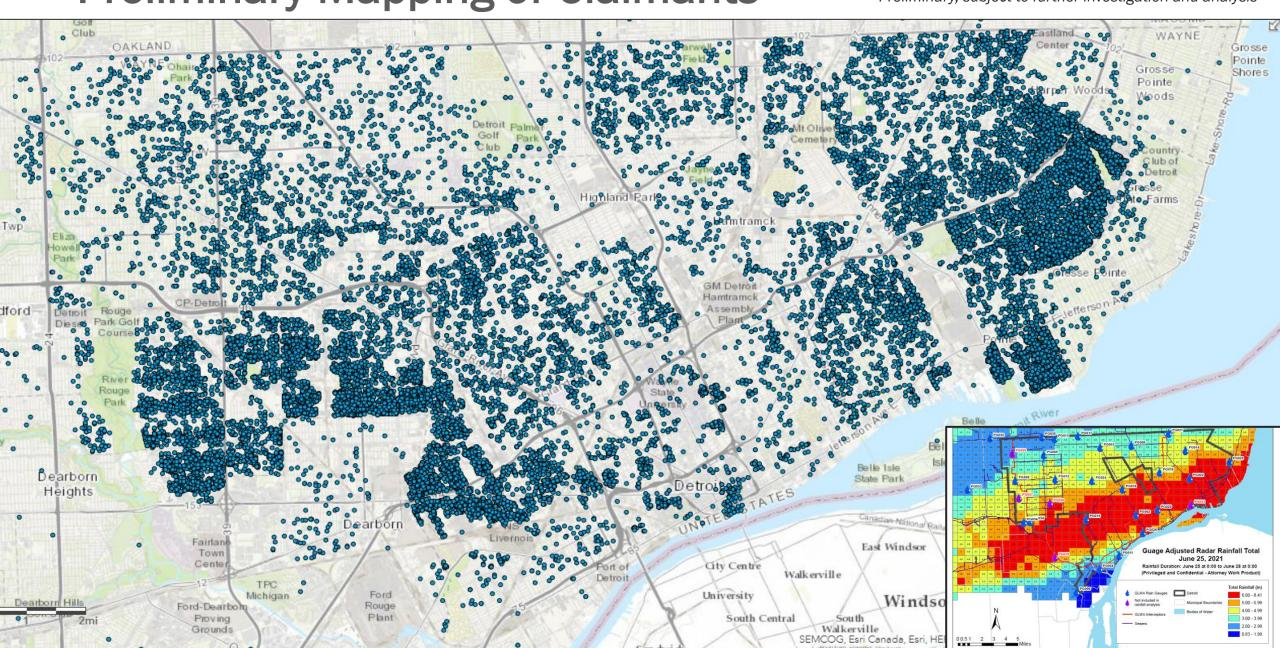
- CSO treatment facilities
- WRRF
- Pump stations
- Collection system



Preliminary Mapping of Claimants



Preliminary, subject to further investigation and analysis



Thank you!

